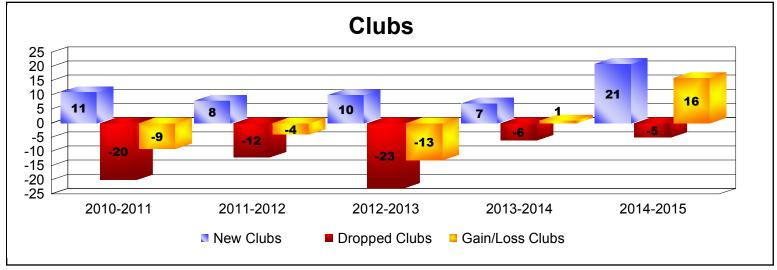
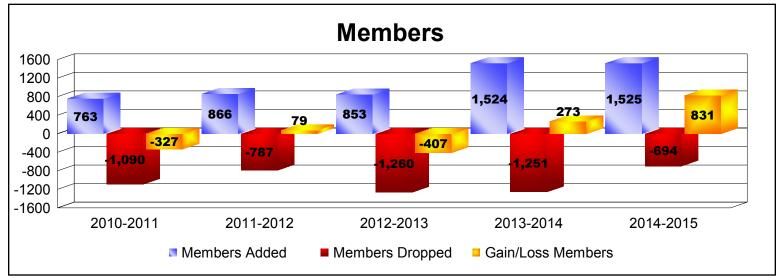
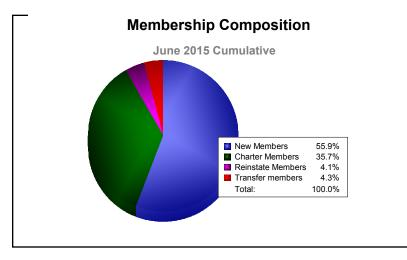
District 321 D

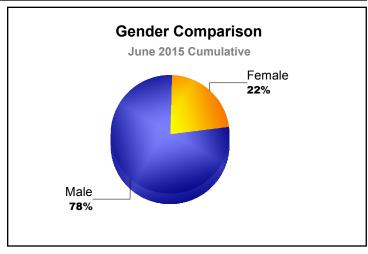
As of June 2015 Cumulative

Year	New Clubs	Dropped Clubs	Gain/ Loss Clubs	New Members	Charter Members	Reinstate Members	Transfer Members	Total Member Added	Total Members Dropped	Gain/ Loss Members
2010-2011	11	-20	-9	370	246	132	15	763	-1090	-327
2011-2012	8	-12	-4	548	179	135	4	866	-787	79
2012-2013	10	-23	-13	429	247	145	32	853	-1260	-407
2013-2014	7	-6	1	652	415	388	69	1524	-1251	273
2014-2015	21	-5	16	853	545	62	65	1525	-694	831
Average	11	-13	-2	570	326	172	37	1106	-1016	90









MBR0065 Page 1 of 1 7/23/2015 9:09:40AM